


MONTHLY MEMBERSHIP PROGRESS REPORT

District A 2

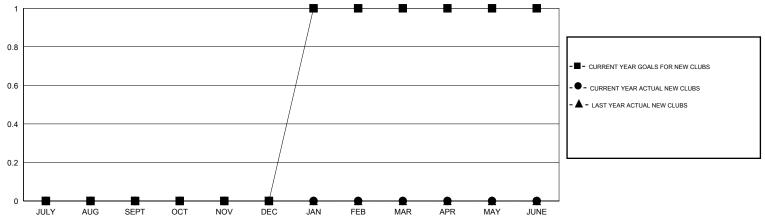
Results as of: 6/30/2016

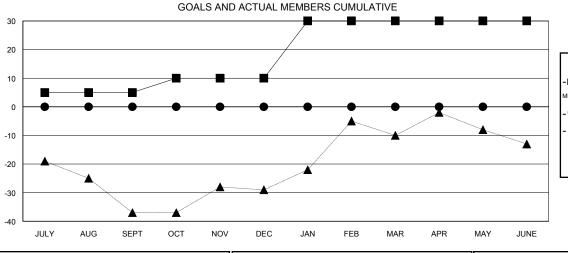
GMT CA 2



| Clubs | | | | | Members | | | | |
|-----------------------|------------------|-----------|------------------|------------------|-----------------------|--------------------|-------------------------------------|--------------------|------------------|
| RESULTS FOR 2016-2017 | | | | | RESULTS FOR 2016-2017 | | | | |
| QUARTER | NEW CLUB GOAL | NEW CLUBS | DROPPED CLUBS | NET GAIN/LOSS | QUARTER | NEW MEMBER GOAL | CHARTER AND NEW MEMBERS ADDED | DROPPED MEMBERS | NET GAIN/LOSS |
| JULY/AUG/SEPT | 0 | 0 | 0 | 0 | JULY/AUG/SEPT | 5 | 0 | 0 | 0 |
| OCT/NOV/DEC | 0 | 0 | 0 | 0 | OCT/NOV/DEC | 5 | 0 | 0 | 0 |
| JAN/FEB/MAR | 1 | 0 | 0 | 0 | JAN/FEB/MAR | 20 | 0 | 0 | 0 |
| APR/MAY/JUNE | 0 | 0 | 0 | 0 | APR/MAY/JUNE | 0 | 0 | 0 | 0 |

GOALS AND ACTUAL NEW CLUBS CUMULATIVE





| -■- | CURRENT YEAR GOALS FOR NEW | |
|------|----------------------------|--|
| MEMB | ERS | |

- CURRENT YEAR ACTUAL MEMBERS

- ▲ - LAST YEAR ACTUAL MEMBERS

| DROPPED CLUBS: 0 | | 0 CLUBS OF 0 ADDED 1 OR MORE NEW MEMBERS | GENDER DISTRIBUTION MALE 0 (100.00%) | | |
|--------------------------|--------|---|---------------------------------------|-------------|--|
| DROPPED MEMBERS | | | FEMALE | 0 (100.00%) | |
| DECEASED CLUB CANCELLED | 0 0 | CLICK HERE FOR HEALTH ASSESSMENT DATA | FAMILY UNIT MEMBERS | | |
| OTHER 0 | | | HEAD OF HOUSEHOLD | | |
| TOTAL | 0 | | NON-HEAD OF HOUSEHOLD | | |

0